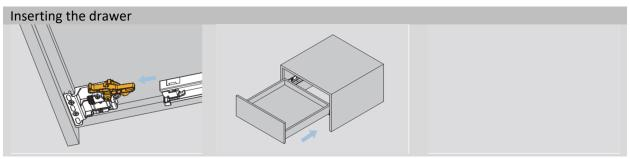
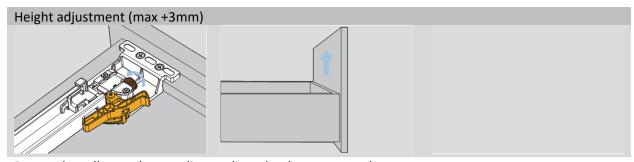
## **ASSEMBLY AND ADJUSTMENT**

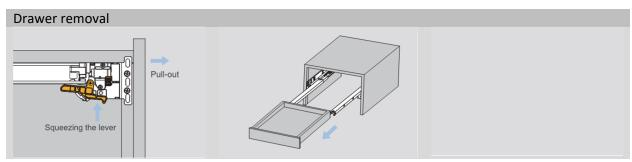
Assembly and Adjustment (for DTC Full Extension Glide)



Place the drawer on extended slide and push in until it engages audibly



Rotate the roller on drawer clip to adjust the drawer up or down



To remove the drawer, grasp the drawer on each side, squeezing the levers and pulling out and up on drawer

I	Revision	Date:	Engineer	Project/MPCR	Revision Description:
ĺ	New	03-28-19	MEZ	TI-3708	New Specification